

Stock Note

MercadoLibre Q3s

Quick Take - Strong beat; Credit getting more focus

Soomit Datta +44 20 7375 9128 soomit@newstreetresearch.com (Analyst)

Sales

Charlie Gaynor +44 20 7375 9121 charlie@newstreetresearch.com

Steven Perez +44 20 7375 9112 steven.perez@newstreetresearch

Ethan Lacy 212 921 4925 ethan.lacy@newstreetresearch.com

Zach Monsma 212 921 7729 zach.monsma@newstreetresearch.com

Daniel Gilroy 646 647 8361 daniel.gilroy@newstreetresearch.com

> Michael Chambers +65 6809 0503 michael@newstreetresearch.com

What's new: MercadoLibre reported numbers which were 13% ahead of consensus at the revenue line, driven by both Commerce (stronger than expected GMV, better take) as well as Fintech (with TPV well ahead). This didn't quite flow through to gross profit but did filter down well to EBITDA and EBIT as post-Covid reinvestment initiatives - while up sequentially - were lower than we factored.

- Details: On the Commerce side, MELI looks to be gaining share in Brazil based on 74% y/y GMV growth and the 43% market growth reported for Q3 (Ebit-Nielsen). Management feels more comfortable (with execution, 1P, logistics) to push Black Friday/other promos in Q4 having previously sat on the side lines. As we had suggested, take-rates are also pushing up. Fintech meanwhile continues to show very rapid adoption of Wallet use, while as management is getting more comfortable pushing Credit (loan book up significantly, delinquencies falling to a more sustainable level). On the traditional payment side, MPOS has recovered to pre-Covid levels and management looks to be attempting to target higher value (SMB) customers.
- Estimates and Valuation: We flagged consensus revs/profitability looked low in our recent initiation (see <u>Wallet Wars</u>) and see significant room to move up. Not only at the revenue level, but profitability also has upside.

Buy

Ticker: MELI:US
Price Target: USD1,450
Potential change: +15%

Summary highlights

- · GMV growth increased again, post Covid-dominated Q2, despite a return of foot fall to bricks and mortar
 - Brazil GMV growth of 74% y/y suggests it is winning back share in Brazil (market growth of +43% y/y in Q3 for Brazil)
 - More success in key focus verticals such as electronics and CPG
 - Management feels better placed to be more aggressive around promo efforts in Q4 such as Black Friday
 - The Andean region (Colombia, Chile) is beginning to get more attention (from the company, and from investors)
- Take rates stepped up by 80bps in Q3 vs Q2 supporting a Group revenue beat of 13% vs the street
- Focus on logistics remains strong
 - Managed Network penetration is up to 64% on a consolidated basis, and finished the quarter at 74%
 - This is ramping very quickly (at 43% in Q2). With that said, fulfillment in Brazil is rather lower at 22% suggesting the
 gains are largely coming from cross-docking with fulfillment being the route to achieving <2 day deliveries; Mexico
 fulfillment is 55% share of shipments
 - The issue of *Correos* is ever diminishing. Despite a 6 week strike having still some near-term issues, long-term it has spurred the move into managed networks. We won't be discussing this issue very soon.
- Fintech Wallet and Credit in focus
 - MPOS devices adds (1.3m) were strong, as footfall returns; TPV is now back to pre-Covid levels
 - There are signs MELI is trying to move up the value chain, targeting SMBs with *Point Smart* launch (being +40% higher TPV)
 - Mobile Wallet users are up strongly, to 14m (last reported at 8m in Q1)
 - Much of this came from Covid-related cash support in Brazil (booking government payments into wallets)
 - P2P is driving usage, although is free for account money and debit usage (and so zero direct monetisation)
 - Management seems more confident pushing Mercado Credito
 - The loan book bounced back and previous (2019) uncertainties look to be in the past
 - Delinquencies have eased over the quarter
- Profitability came in ahead this quarter
 - Although priority remains on pushing top line growth, we sensed nearer term margins may hold up a little better
 - For the time being, top line growth is being achieved with a lower level of spend than management had previously envisaged



Q3 results - good top line and EBITDA beat versus NSR and Consensus

We summarise the key results below

- Revenue came in 13% ahead of consensus
- Gross profit was more in-line, beating by 2%
- Direct profit and EBITDA beat more convincingly on the back of a lower than expected post-Covid sales and marketing push

Results summary

		NSR		Cons	
Group	Q3 20	Q3 20e	% diff	Q3 20e	% diff
GMV	5.90	5.76	2%	5.29	12%
TPV	14.51	12.94	12%	13.12	11%
Revenue	1,116	1,004	11%	983	13%
- of which					
Brazil	611	521	17%	510	20%
Argentina	285	273	4%	285	0%
Mexico	150	152	-1%	136	11%
Other	70	59	18%	53	32%
Gross profit	480	484	-1%	470	2%
margin	43.0%	48.2%		47.8%	
Direct profit	223	133	68%		
% margin	20.0%	13.2%			
EBITDA	111	7	1390%	43	156%
% margin	10.0%	0.7%		2.7%	
EPS	0.30	-0.55	-154%	0.32	-6%



Q3 revenue growth - acceleration across the board

We summarise the growth rates below

Y/Y growth rates

Revenue, local FX	Q1 19	Q2 19	Q3 19	Q4 19	Q1_20	Q2-20	Q3 <u>2</u> 0
Group				(71%	123%	148%
- Brazil	91%	89%	78%	74%	56%	87%	112%
- Argentina	82%	112%	119%	104%	123%	223%	257%
- Mexico	229%	260%	153%	-2%	81%	139%	139%
Fintech				(83%	86%	105%
- Brazil					65%	47%	
- Argentina					130%	185%	
- Mexico					150%	168%	
Commerce				Ç	62%	149%	181%
- Brazil					48%	1 20%	
- Argentina					117%	258%	
- Mexico					71%	134%	
Revenue, USD	Q1 19	Q2 19	Q3 19	Q4 19	Q1 20	Q2 20	Q3 20
Group	48%	63%	70%	43%	38%	61%	85%
- Brazil	64%	74%	77%	61%	31%	36%	57%
- Argentina	-8%	14%	39%	27%	42%	110%	145%
- Mexico	221%	265%	146%	1%	74%	96%	111%
Fintech					45%	34%	52%
- Brazil					40%	7%	
- Argentina					46%	85%	
- Mexico					140%	119%	
Commerce					33%	80%	109%
- Brazil					25%	60%	
- Argentina					38%	133%	
- Mexico					64%	92%	

Group revenue in local FX terms increased to 148%, moving up in Brazil and Argentina, and staying at strong levels in Mexico

Both main products saw an improvement:

- Fintech saw a step up to 105% y/y
- Commerce saw a step up to 181% y/y

This growth translated well into USD growth also: at the group level accelerating to 85% y/y, with Fintech up 52% and Commerce up over 100%



Q3 profitability coming in ahead

We summarise margin performance below:

- At the time of the Q2s, management had suggested the Covid induced easing of spend would return in Q3 and beyond
- While it did, it wasn't at the same sort of level we had been expecting
 - · The market was also positively surprised, although we were on the more cautious side
- While it is clear that the priority lies with growth, there seemed to be a slight shift of emphasis in terms of near-term better margins
 - Some of the markets and geographies are reaching maturity which then benefit from scale
- Offsetting this remains the ongoing nature of the competitive markets in Brazil and Mexico in particular
 - With MELI looking to be more involved in the Q4 promotional period in Q4
- While investment efforts are increasing in Colombia and Chile, two positive margin businesses today

Profitability summary

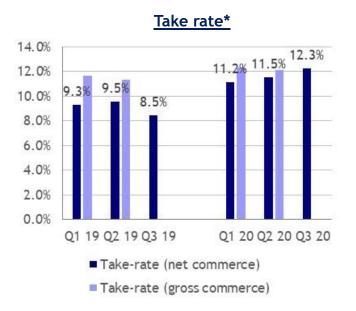
	Q1 18	Q2 18	Q3 18	Q4 18	Q1 19	Q2 19	Q3 19	Q4 19	Q1 20	Q2 20	Q3 20	Q3 20e
Gross profit margin	50.7%	47.6%	47.7%	47.2%	50.0%	50.0%	47.1%	45.7%	48.0%	48.6%	43.0%	48.2%
Direct margin	Q1 18	Q2 18	Q3 18	Q4 18	Q1 19	Q2 19	Q3 19	Q4 19	Q1 20	Q2 20	Q3 20	Q3 20e
Brazil	3.9%	9.7%	13.9%	17.7%	25.5%	19.0%	4.9%	12.8%	18.8%	30.2%	18.0%	17.0%
Argentina	43.8%	32.0%	27.8%	21.1%	27.7%	26.3%	23.8%	18.8%	24.0%	28.3%	32.1%	18.0%
Mexico	-54.7%	-125.0%	-21.4%	-21.5%	-20.1%	-32.3%	-45.0%	-60.2%	-21.1%	12.2%	3.7%	-5.0%
Group	13.4%	8.9%	14.3%	11.6%	20.0%	13.9%	2.4%	3.4%	13.2%	26.9%	20.0%	13.2%
EBITDA margin	-5.7%	-5.0%	0.1%	2.3%	5.4%	0.9%	-10.3%	-7.1%	-1.2%	13.9%	10.0%	0.7%
EBIT margin	-9.2%	-8.4%	-3.1%	-0.2%	2.1%	-2.3%	-13.6%	-10.2%	-4.6%	11.3%	7.4%	-1.5%



GMV trends - gaining share in Brazil; Take rates up

- MELI saw GMV up 117% y/y (at the group level) y/y
 - Brazil was up 74% y/y, and improvement from 58% the prior Q
 - This compares to the Brazilian market up 43% in Q3 20 (Ebit-Nielsen) and suggests MELI is gaining share again in Brazil
 - And compares to B2W up 56% y/y (MGLU, VVAR yet to report)
- · New verticals in focus and showing success
 - Consumer Electronics saw acceleration to ~100% YoY growth
 - CPG was up 181% y/y, with focus on supermarkets within Brazil
- Take rates were up again
 - Continuing recent positive momentum on a net basis (shipping subsidies not split out this Q*), up 80 bps on Q2 20





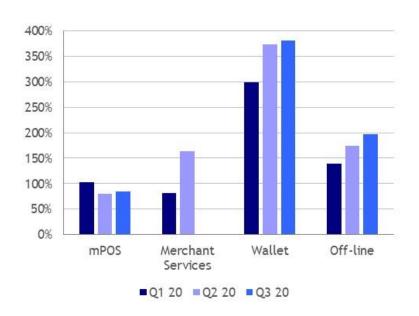
^{*} Take rate defined as Gross Commerce (including subsidies over GMV)



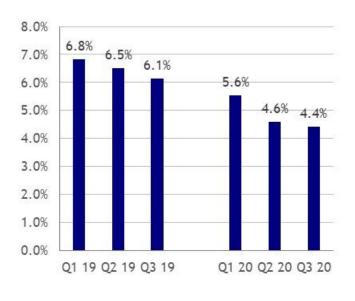
Payment trends - accelerating TPV, take rates down (as expected)

- MELI saw TPV up 162 y/y vs 140% the prior Q
 - Off-platform was up 197% y/y
 - Growth was driven by wallet but MPOS nudged up also (Merchant Services not disclosed yet this Q)
- Take rates were down from 4.6% in Q2 to 4.4% in Q3 and given the higher flow through the wallet

TPV - by segment, y/y



Take rates



Wallet driving TPV, Credit confidence returning

Mobile Wallet users (payers) stepped up to 14m users

- The last time this was reported was Q2 (8m)
- 4m of the additional users came though from Brazil, in part due to the utility of "cashing in" on Coronavouchers
- Wallet TPV continues to increase almost x5 on a y/y basis
 - The driver is increasingly P2P where account use and debit use is now free on this segment
 - Utility bill payments and cell phone top ups are the other key drivers

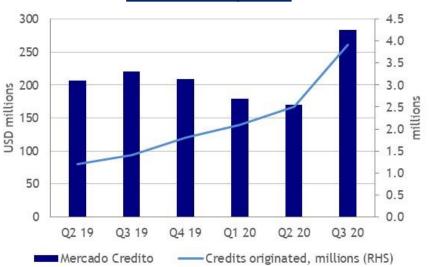
Mercado Credito also saw a pick up in momentum

- Having been more tentative in Q2, given Covid, the loan book stepped up to \$280m. This process had started at the end of Q2
- Initially management increased APRs in anticipation of higher delinquencies. However, this ultimately didn't come through
 - Delinquencies improved over Q3
- Consumer engagement was enhanced through lowering caps on consumer credit

Credito delinquencies*



Credito developments



^{*} From Q3 MercadoLibre presentation material



Disclosures

12 month historical recommendation changes are available on request

This report was produced by New Street Research LLP. 11 Austin Friars, London, EC2N 2HG Tel: +44 20 7375 9111 Regulatory Disclosures: This research is directed only at persons classified as Professional Clients under the rules of the Financial Conduct Authority ('FCA'), and must not be re-distributed to Retail Clients as defined in the rules of the FCA.

This research is for our clients only. It is based on current public information which we consider reliable, but we do not represent that it is accurate or complete, and it should not be relied on as such. We seek to update our research as appropriate, but various regulations may prevent us from doing so. Most of our reports are published at irregular intervals as appropriate in the analyst's judgment.

This research is not an offer to sell or the solicitation of an offer to buy any security in any jurisdiction where such an offer or solicitation would be illegal. It does not constitute a personal recommendation or take into account the particular investment objectives, financial situations, or needs of individual clients.

All our research reports are disseminated and available to all clients simultaneously through electronic publication to our website.

© Copyright 2020 New Street Research LLP

No part of this material may be copied, photocopied or duplicated in any form by any means or redistributed without the prior written consent of New Street Research LLP.

New Street Research LLC is neither a registered investment advisor nor a broker/dealer. Subscribers and/or readers are advised that the information contained in this report is not to be construed or relied upon as investment, tax planning, accounting and/or legal advice, nor is it to be construed in any way as a recommendation to buy or sell any security or any other form of investment. All opinions, analyses and information contained herein is based upon sources believed to be reliable and is written in good faith, but no representation or warranty of any kind, express or implied, is made herein concerning any investment, tax, accounting and/or legal matter or the accuracy, completeness, correctness, timeliness and/or appropriateness of any of the information contained herein. Subscribers and/or readers are further advised that the Company does not necessarily update the information and/or opinions set forth in this and/or any subsequent version of this report. Readers are urged to consult with their own independent professional advisors with respect to any matter herein. All information contained herein and/or this website should be independently verified.

All research is issued under the regulatory oversight of New Street Research LLP.

